



Title:	Sealing of Stepper Motor Connector				ID:
					0093
Date in:		Response:	Model:	Author:	
2010-02-10		2010-02-10		RKi	


Sealing of stepper motor connector








Picture 1: View of connector without any silicone



Picture 2: Apply silicone in the are of connectors




Picture 3: Fill silicone into cover cap



Picture 4: Applying cap

silicone.

Knowledge Base



Picture 5: Finished connector sealing